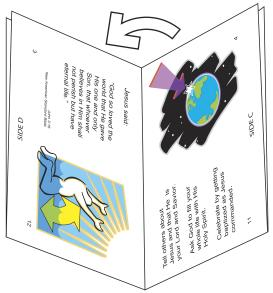


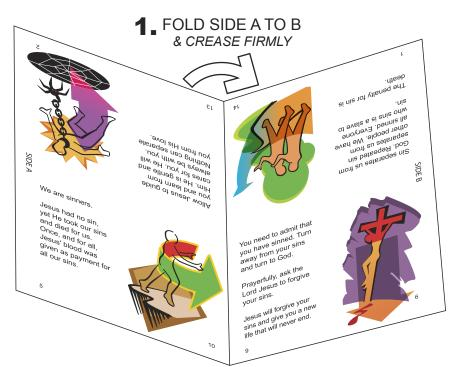
This makes a great craft project for kids and when completed is a good tool for sharing the gospel.

Start by printing the Yo! Good News tract art in color, TWO SIDED on 20 lb. white non-gloss paper.

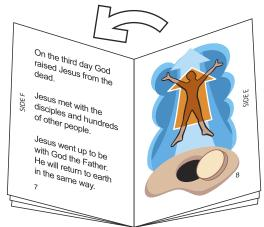
The art and text can also be seen animated on the web at YoPlace.com.

FOLD SIDE C TO D & CREASE FIRMLY





3. FOLD SIDE E TO F & CREASE FIRMLY



4. OPEN THE PAGES - Pages 7 & 8 should be on the bottom.

